Paper 3 Preparation Paper

Edexcel Higher



This is a collection of questions broadly covers the specification.

The topics highlighted in green (and bold) are topics from the Unseen Topic Checklist

Guidance

- 1. Check your answers seem right.
- 2. Always show your workings
- 3. Take your time when working through this collection of questions

Revision for this test

www.corbettmaths.com/contents



Question	Topic	Video number				
1	Best Buys	210				
2	Scatter Graphs	165, 166				
3	Standard Form	300, 301, 302, 303				
4	Conversion Graphs	151, 152				
5	Constructions	72, 78, 79, 80, 70				
6	Loci	75, 76, 77				
7	Area of a Trapezium	48				
8	Volume of a Cylinder	357				
9	Volume of a Prism	356				
10	Stem and Leaf	169, 170				
11	Two way Tables	319				
12	Pie Charts	163, 164				
13	Frequency Polygons	155, 156				
14	LCM/HCF	218, 219				
15	Laws of Indices	174				
16	Product Rule for Counting	383				
17	Substitution	20				
18	Changing the Subject	7, 8				
19	Drawing Linear Graphs	186				
20	Simultaneous Equations	295				
21	Currency	214a				
22	Percentages	233, 235				
23	Ratio	270, 271				
24	Compound Interest	236				
25	Error Intervals	377				
26	Angles: Parallel Lines	25				
27	Bearings	26, 27				
28	Angles: Polygons	32				
29	Circumference	60				
30	Fractional and Negative Indices	173, 175				

Question	Торіс	Video number				
31	Reverse Percentages	240				
32	Expanding 3 Brackets	15				
33	Pythagoras	257, 259				
34	Quadratic Graphs	264				
35	Area of a Circle	40				
36	Arc Length	58				
37	Area of a Sector	48				
38	Trigonometry	329, 330, 331				
39	Translations	325				
40	Rotations	275				
41	Enlargements	104, 106, 107, 108				
42	Reflections	272				
43	Circle Theorems	64, 65, 66				
44	Travel Graphs	171				
45	Speed, Distance, Time	299				
46	Density	384				
47	Cumulative Frequency	153, 154				
48	Estimated Mean	55				
49	Tree Diagrams	252				
50	Capture Recapture	391				
51	Venn Diagrams	380				
52	Histograms	157, 158, 159				
53	Similar Shapes (Area/Volume)	293a, 293b				
54	Limits of Accuracy	183, 184				
55	Factorising	117				
56	Factorising Quadratics	118, 119, 120				
57	Solving Quadratics	266				
58	Quadratic Formula	267				
59	nth Term	288				
60	Quadratic nth term	388				

Question	Торіс	Video number				
61	Equations	110, 113, 114, 115				
62	Inequalities	177, 178, 179				
63	Graphical Inequalities	182				
64	Quadratic inequalities	378				
65	Equation of a Circle	12				
66	Rates of Change	309a, 309b				
67	Algebraic Fractions	21, 22, 23, 24				
68	Functions	369, 370				
69	Trigonometric Graphs	338, 339				
70	Transformations of Graphs	323				
71	Completing the Square	10, 371				
72	Iteration	373				
73	Reciprocal Graph	346				
74	Exponential Graph	345				
75	Recurring Decimals to Fractions	96				
76	Surds	305 to 308				
77	Equation of a Tangent	372				
78	Sine Rule/Cosine Rule	333				
79	Pressure	385				
80	Circle Theorems Proofs	66				
81	Proportion	254, 255				
82	Parallel and Perpendicular Graphs	196, 197				
83	Vectors	353				
84	3D Pythagoras	259, 332				
85	Volume of Cone/Pyramid/Sphere	359, 360, 361				
86	Conditional Probability	247				
87	Congruent Triangles	67				
88	Algebraic Proof	365				
89	Exact Trig Values	341				
90	Ratio - Problem Solving	270, 271				

Question	Торіс	Video number
91	Geometric Proof	366
92	Area Under a Graph	389
93	Invariant Points	392
94	Simultaneous Equations (non-linear)	298

Two shops sell the same type of perfume.
 A 100ml bottle of perfume normally costs £40.



50% extra free



Only £40

Shop B

Buy one get the second HALF PRICE



Normal price £40 for 100ml

Rebecca says that both offers give the same value for money. Is she correct? Show your working.

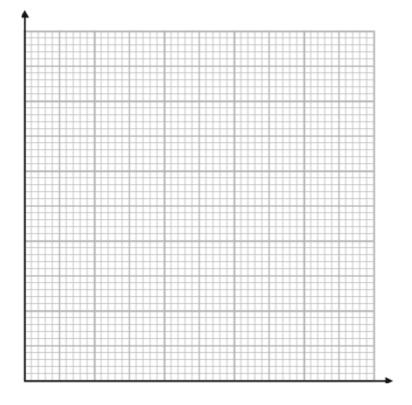
2. The table below shows information about the monthly rent of an apartment and the distance of the apartment from a city centre, in miles.

Distance (miles)	3.2	1.5	5.7	8.2	0.7	0.9	4.4	5.8	9.3	0.4
Monthly rent (£)	340	420	250	190	500	470	300	260	170	510

(a) Plot the data on the scatter graph below. Clearly label your axes.

(3)





Distance (miles)

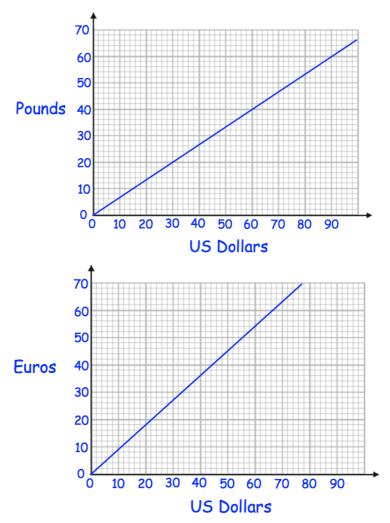
(b) Describe the relationship between the distance fr the monthly rent.	rom the city centre and
An apartment is 2.2 miles from the city centre.	(1)
(c) Find an estimate for the monthly rent	
	£
	(2)

3. The population of England is 5.301 x 10⁷
The number of people who live in London is 8.308 x 10⁶

What percentage of the population of England live in London?

(2)

4.



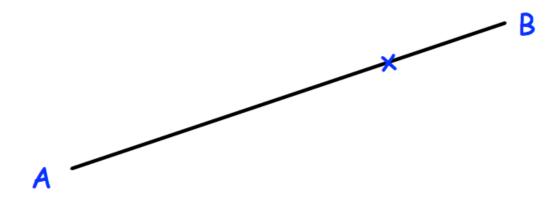
(a) Change £30 into Euros.

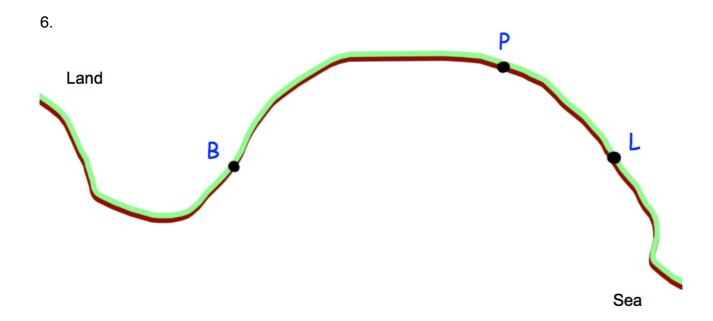
(b) Change 200 Euros into Pounds (\mathfrak{L})

£	 	 	 	 			
					(2	١

5. Use a ruler and compasses to construct the perpendicular to the line segment AB that passes through the point P.

You must show all construction lines.



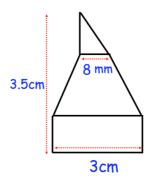


A yacht leaves the port, P, on a course that is an equal distance from PB and PL.

Using ruler and compasses only, construct the course on the diagram. You must show your construction arcs.

(2)

7. A shape has been made from joining a rectangle, trapezium and triangle.



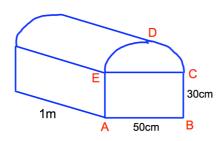
The height of the shape is 3.5cm.

The ratio of the height of the rectangle to the height of the trapezium to the height of the triangle is 2:3:2.

Calculate the area of the shape.

.....cm²

8.



Shown above is a prism that is 1m long.

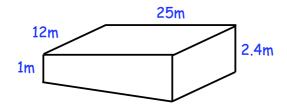
ABCDE is the cross-section of the prism.

ABCE is a rectangle and CDE is a semi-circle.

Calculate the volume of the prism.

Give your answer correct to 1 decimal place.

9. The swimming pool in a leisure centre is shown below.



The length of the swimming pool is 25m and the width is 12m.

The depth of the shallow end is 1m and the depth of the deep end is 2.4m.

Given 1m³ = 1000 litres

Work out how much water, in litres, the swimming pool holds.

 litres
(4)

10. The mass of books on a shelf are recorded in a stem and leaf diagram.

(a) Write down the median.

(1)

(b) Work out the total mass of books on the shelf.

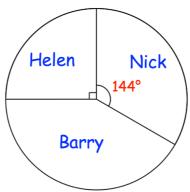
(2)

	Peter says the median will remain the same.	
	(c) Is Peter correct? Explain your answer.	
		(2)
11.	A teacher surveys 64 children on how they travelled to school. 20 of the students were in Year 7. The teacher surveyed 30% more students in Year 9 than in Year 7. The rest of the students surveyed were in Year 11. 75% of the students in Year 7 walked to school. 8 more students in Year 9 walked to school than did not walk. Out of students surveyed, more Year 11 students walked to school than Year 9 students.	
	One of these students is picked at random	
	Write down the probability that the student chosen will walk to school.	
		 (4)
		(')

A book weighing 1.8kg is added to the shelf.

12. Barry won £420 in a competition.

The pie chart shows how he shared the money with his brother, Nick, and sister, Helen.

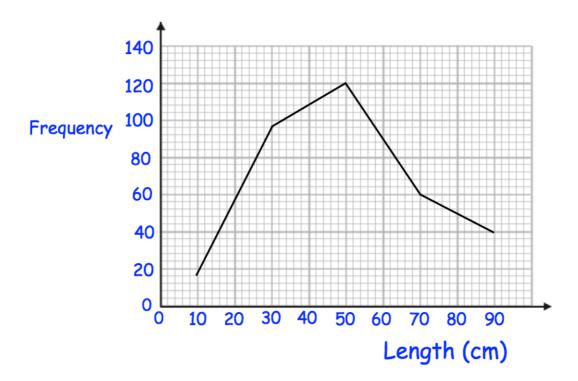


With the money Barry kept for himself, he spent some and invested some, in the ratio 5:2.

How much money did Barry invest?

•				•		•		•					
									((4	ŀ))

13. The frequency polygon shows the length of 330 river eels.



The table shows the lengths of 330 sea eels.

Length (cm)	Frequency
0 < t ≤ 20	12
20 < † ≤ 40	60
40 < † ≤ 60	108
60 < t ≤ 80	90
80 < t ≤ 100	60

- (a) Draw a frequency polygon to show this information on the diagram above. (2)
- (b) Calculate an estimate of the mean length of a sea eel.

.....cm

(3)

	Trains to Portrush leave a train station every 16 minutes
	A train to Portadown and a train to Portrush both leave the train station at 8am.
	When will a train to Portadown and a train to Portrush both leave the train station at the same time?
	(3)
15.	Simplify
	10m ⁵ n ⁴
	2m ² n
	(2)

Trains to Portadown leave a train station every 28 minutes.

14.


16.		than owns 10 shops and 5 restaurants. She is going to visit thre sinesses and writes her list in order. The order will be:	e of her
		shop, restaurant, shop	
		or restaurant, shop, restaurant	
	Hov	w many different lists can Bethan write?	
			(3)
17.	v =	u + at	
	(a)	Work out v when $u = 23$, $a = 4$ and $t = 3$	
			(2)
	(b)	Work out u when $v = 30$, $a = 2$ and $t = 8$	
			(2)
	(c)	Work out t when $v = 40$, $u = 12$ and $a = 4$	
			(2)

18. Make m the subject of

$$w(m+n) = x(m-n)$$

(3)

19. On the grid, draw the graph of 3x - 2y = 6



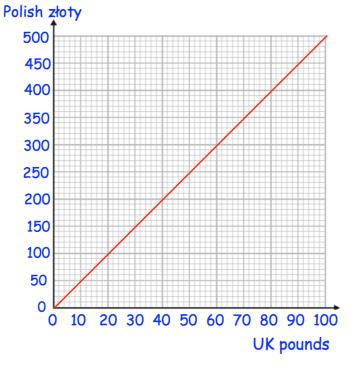
(4)

20. Four chairs and two tables cost £218. Six chairs and seven tables cost £587.

Find the total cost of buying twenty chairs and five tables.

£.....**(4)**

21. Here is a conversion graph to convert between GB pounds and Polish złoty.



Jack has £400 and 1200 złoty. His hotel bill is 2000 złoty

He pays the bill with 1200 złoty and some of the pounds.

Work out how much money Jack has left.

£.....

22.	Nancy goes to the Post Office to exchange money.
	Exchange Rates £1:\$1.31 £1:€1.14 *Commission Charged
	Nancy changes \$759.80 and €342 into pounds sterling. The Post Office deducts their commission and gives Nancy £827.20 What is the percentage commission?
	% (4)
23.	The ratio of the red cards to black cards in a deck is 3:10 2 more red cards are added to the deck. The ratio of red cards to black cards is now 1:3
	Work out the number of black cards in the deck.
	(3)

24. The population of a country is increasing by 5% a year.

How many years will it take the population of the country to double?

(3)

25. The length of each side of a regular hexagon is 4.7cm to 1 decimal place.

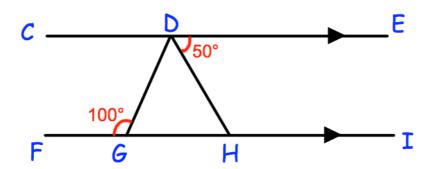
Write the error interval for the perimeter, P

(3)

26. CE and FI are parallel lines.

Angle EDH = 50°

Angle DGF = 100°



Show, giving reasons, that triangle DGH is isosceles.

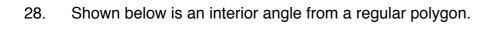
27. The diagram shows the position of two towns, A and B.

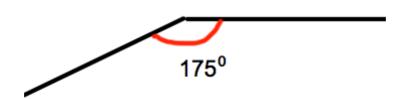


A rugby club, R, has bearing of 110° from town A. The rugby club, R, has bearing 245° from town B.

In the space above, show the position of the rugby club R. Mark the position with a cross (x) and label it R.

(3)





Calculate the number of sides the polygon has.

(2)

29. A circular wheel has a diameter of 30cm. The wheel rolls a distance of 60m.

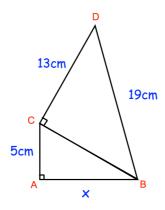
Calculate the number of complete revolutions completed.

(4)

30.	Write the numbers below in the form 2 ⁿ	
	(a) 4	
		(1)
	(b) 8	
		(1)
	(c) 32	
		(1)
	(d) ½	
	(-) 1/	(1)
	(e) ¹ / ₄	
		(1)
	(f) √2	(1)
	(1) VZ	
		(1)
	(g) √8	()
		(2)

31.	There are 1500 people at an ice hockey match. The announcer says that this is exactly 30% more people than the previous mat	ch.
	Explain why the announcer is wrong.	
		(3)
32.	Expand and simplify $(x-6)(x+1)(x-2)$	
		(3)

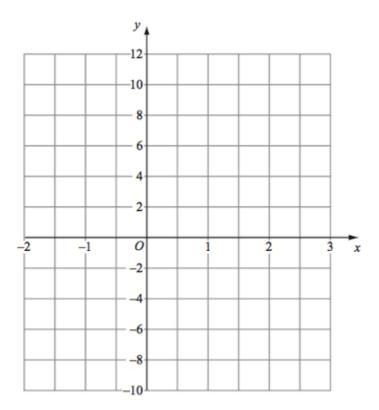
33. ABC and BCD are right angle triangles.



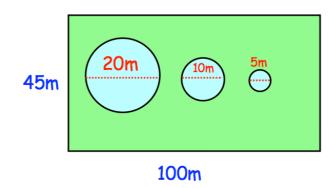
Find the length of AB

.....cm (4)

34. Draw the graph of y = (x - 1)(x - 2)



35. A rectangular lawn is 100m long and 45m wide.
There are 3 circular ponds, with diameters of 20m, 10m and 5m respectively.

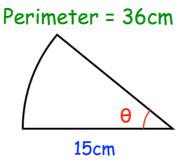


Mrs Jones wants to cover the lawn with grass seed. Each packet of grass seed covers 50m² and costs £1.49

How much will it cost Mrs Jones to cover the lawn with grass seed?

£	 	 	
			(5)

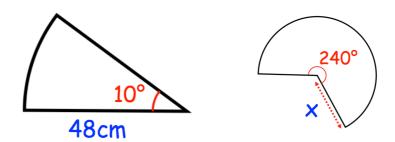
36. The perimeter of this sector is 36cm



Find the size of the angle, $\boldsymbol{\theta}$

(3)

37. The areas of these two sectors are equal.



Find the length of x

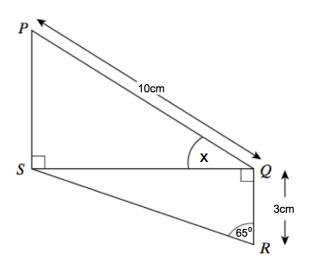


38. Two right-angled triangles are shown below.

PQ is 10cm.

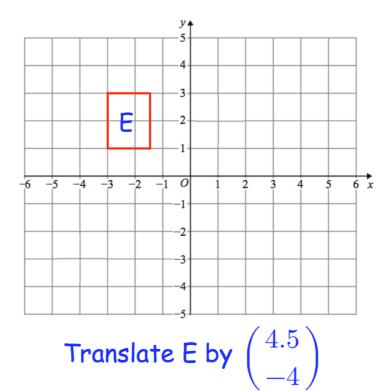
QR is 3cm.

Angle QRS is 65°



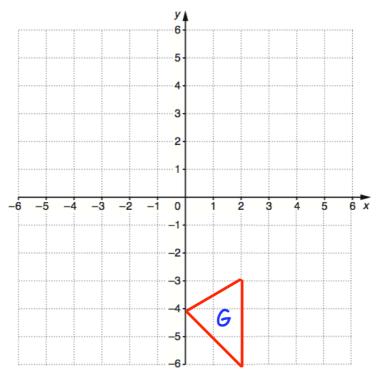
Calculate the size of angle PQS

39.



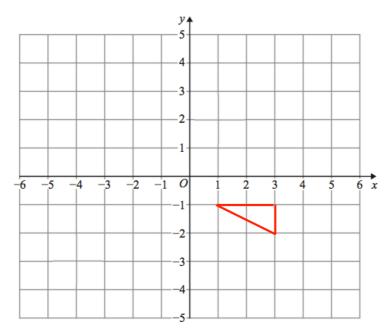
(2)

40.



rotate 90° clockwise about (5,0)

41.

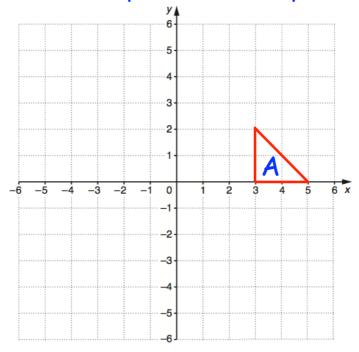


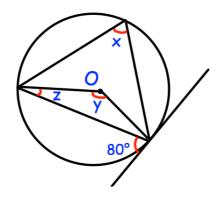
Enlarge by scale factor -2 using (0, 0) as the centre of enlargement

(2)

42.

Reflect shape A in the line y = x





(a)	Find	the	size	of	angle	X.
(α)	1 1110	uio	0120	O.	ungio	Λ.


	 	 	 	0
				(1)

(b) Find the size of angle y.

																					0	
_	-	-	_	_	-	_	-	-	-	_	_	-	-	_	-	-	_	_		· 1	١	

(c) Find the size of angle z.

Teddy leaves home at 13:00
 He drives at an average speed of 60km/h for 2½ hours
 Teddy stops for 30 minutes.
 He then drives home at an average speed of 50km/h



(a) Show this information on a distance-time graph.

(4)

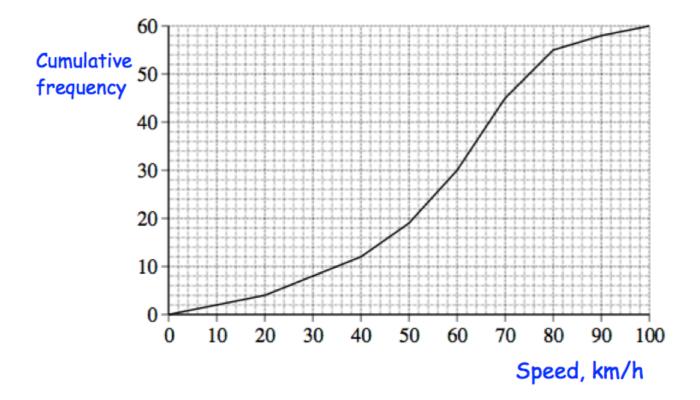
(b) A film starts at 18:45

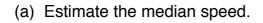
Does Teddy get home in time for	or the start?	
Explain your answer.		

(1)

45.	Michael drives 143 miles from town A to town B in 2 hours 36 minutes. He then drives from town B to town C at the same speed and it takes 21 minutes.
	How far did Michael drive in total?
	miles
	(4)
46.	Material A has a density of 5.8g/cm³. Material B has a density of 4.1g/cm³.
	377g of Material A and 1.64kg of Material B form Material C.
	Work out the density of Material C.
	a/om³
	g/cm ³ (4)

47. The cumulative frequency diagram shows the distribution of speeds for 60 cars on a road.





(1)

(b) Estimate the interquartile range of the speeds.

(2)

The speed limit on the road is 85 km/h.

(c) How many cars exceeded the speed limit?

(2)

48. The table shows the heights of the child at a school.

Height	Frequency
120 < h ≤ 130	51
130 < h ≤ 140	120
140 < h ≤ 150	66
150 < h ≤ 160	59
160 < h ≤ 170	4

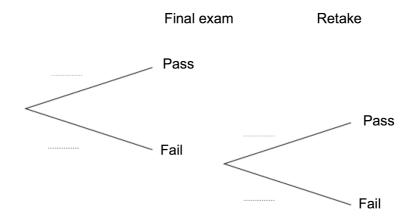
Work out an estimate for the mean height.

cm		_					_		_	
	•••	•	• •	•	•	•	•	•	•	•
(4)										

49. A college course consists of 8 weeks of teaching with a final exam at the end of the course

If a student fails the final exam, they have one opportunity to retake the exam.

The probability of a student passing the final exam is $\frac{7}{8}$ The probability of a student passing the retake is $\frac{2}{3}$



(a) Complete the tree diagram.

(1)

If a student passes the final exam or retake, they receive a certificate.

(b) Work out the probability that a student receives a certificate.

(3)

50. Darren wants to estimate how many grasshoppers live in a field.

He catches and marks 24 grasshoppers.

He then releases the grasshoppers.

The next day, Darren returns to the same field and captures 51 grasshoppers. 7 of these have been marked.

Work out an estimate for the total number of grasshoppers in the field.

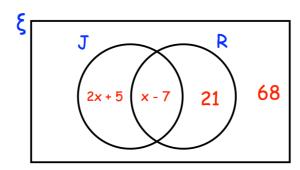
(3)

51. The Venn diagram shows information about the cars in a car park.

 $\xi = 150$ cars in the car park

R = red cars

J = cars manufactured in Japan



A car is chosen at random.

Work out the probability that it is red.

(4)

52. The histogram shows information about how far 150 children swam, when trying to get their swimming certificates.



(a) Complete this frequency table.

Length, I metres	Frequency
0 < 1 ≤ 20	30
20 < 1 ≤ 40	
40 < 1 ≤ 50	25
50 < 1 ≤ 60	
60 < l ≤ 100	24

(2)

(b) 10% of the swimmers swam further than y metres. Calculate an estimate of y.

(2)

53. Two solid clay models of the Statue of Liberty are mathematically similar.



The smaller model has a height of 15cm. The larger model has a height of 20cm.

The smaller model has a mass of 108g.

Work out the mass of the larger model.

 	 g
	(3)

54.

$$w = aT$$

Given a = 15 correct to 2 significant figures and w = 700 correct to 2 significant figures Calculate the upper bound for T

55.	Factorise fully	$32y^3 + 24y^2$
00.	i dolorioc rany	OLy + LTy

(2)

56. (a) Factorise $x^2 - x - 72$

(2)

(b) Factorise $4x^2 + 12x - 7$

(2)

57. Solve $\frac{x+3}{4} = \frac{3}{x-1}$

50	Solve	v2	6v	20	_ ^
OO.	COUVE	x	· ()X -	- /()	_ ()

Give your answers to 1 decimal place.

(3)

59. Here are the *n*th terms of 4 sequences.

Sequence 1	nth term	3n + 1
Sequence 2	nth term	5n + 10
Sequence 3	nth term	10n
Sequence 4	nth term	5n - 1

For each sequence state whether the numbers in the sequence are

- A Always multiples of 5
- S Sometimes multiples of 5
- N Never multiples of 5

Sequence 1

Sequence 2

Sequence 3

Sequence 4

(4)

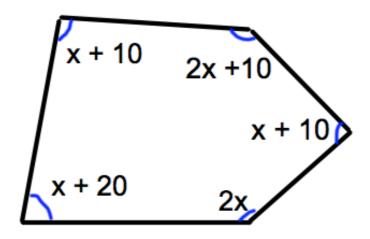
60. Here are the first 5 terms of a quadratic sequence

4 10 18 28 40

Find an expression, in terms of n, for the nth term of this quadratic sequence.

(3)

61. Shown is a pentagon, with the size of each angle shown.



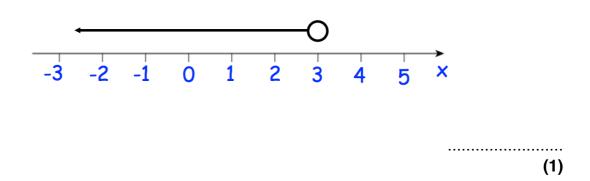
Find the size of the largest angle.

......° **(4)**

		~	
62.	(a)	Solve the inequality	$4x + 6 \ge 2$
	(/		

.....**(2)**

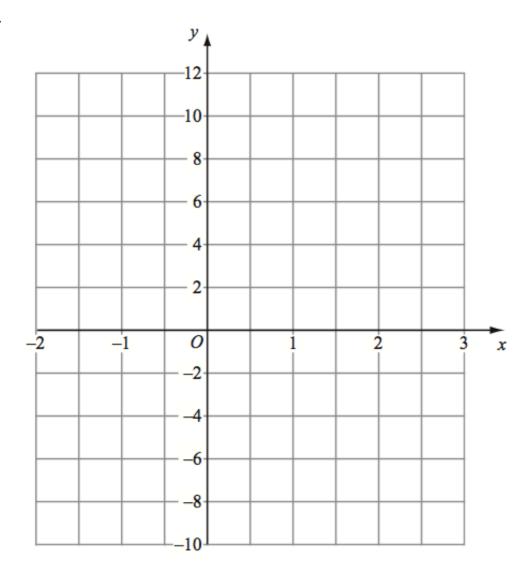
(b) Write down the inequality shown by the diagram.



(c) Write down all the integers that satisfy both inequalities shown in part (a) and (b).

(1)

63.



On the grid, label the region that satisfies all three of these inequalities

$$-1 < x < 2$$

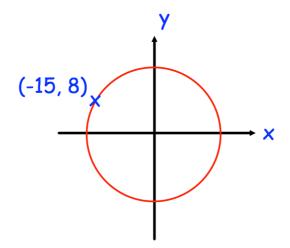
$$y \ge 4x - 4$$

(4)

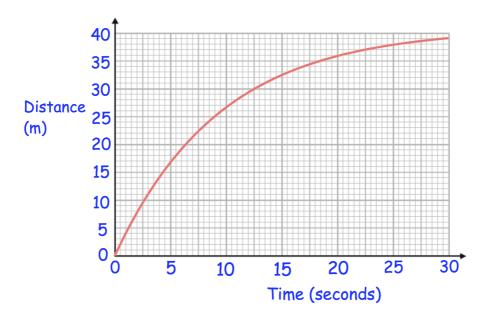
(3)

65. The circle below has centre (0, 0). The point (–15, 8) is a point on the circle.

Find the equation of the circle.



66.



(a) Work out the speed at t = 5 seconds

.....m/s **(3)**

(b) Work out the average speed between 15 and 30 seconds

.....m/s **(3)**

67. Solve

$$\frac{3}{x-2} + \frac{3}{x+2} = 2$$

(5)

68. The functions f(x), g(x) and h(x) are given by the following:

$$f(x) = x^{2} - 3$$
$$g(x) = 2x + 1$$
$$h(x) = \frac{x}{2}$$

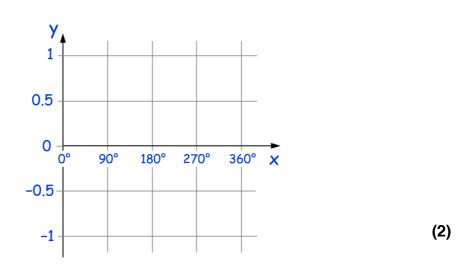
(a) Find fg(x)

(b) Find gh(x)

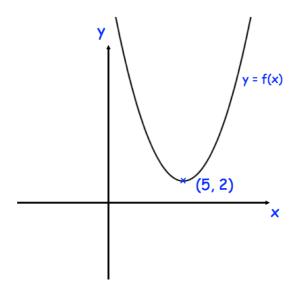
(c) Find $h^{-1}(x)$

(2)

69. Sketch the graph of y = sin(x) for $0^{\circ} \le x \le 360^{\circ}$



70.



Shown is the curve with equation y = f(x)The coordinates of the minimum point of the curve are (5, 2).

Write down the coordinates of the minimum point of the curve with equation

(a)
$$y = f(x) - 4$$

(.....) **(1)**

(b)
$$y = f(x - 2)$$

(.....)

(c)
$$y = f(-x)$$

(.....)

71. Write $x^2 + 12x - 1$ in the form $(x + a)^2 + b$, where a and b are constants.

(3)

72. (a) Show that the equation $3x - x^3 = -11$ has a solution between x = 2 and x = 3

(2)

(b) Show that the equation $3\mathbf{x} - \mathbf{x^3} = -11$ can be rearranged to give $x = \sqrt[3]{3x+11}$

(2)

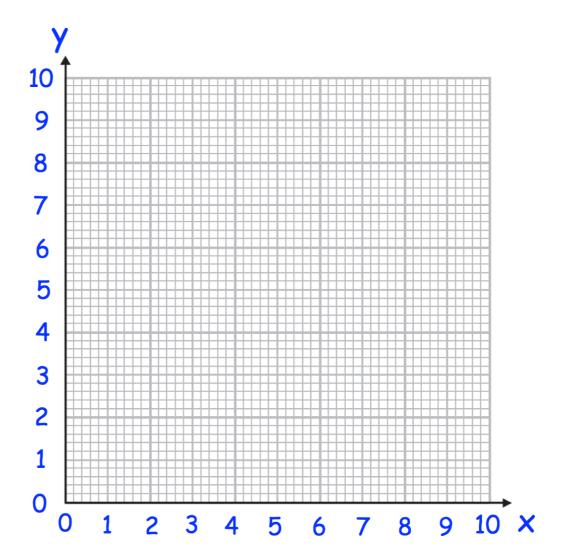
(c) Starting with $x_0=3$, use the iteration formula $x_{n+1}=\sqrt[3]{3x_n+11}$ three times to find an estimate for the solution of $3x-x^3=-11$

73. Complete the table of values for $y = \frac{5}{x}$

X	0.5	1	2	4	8	10
У						

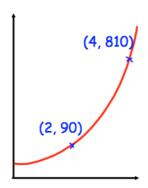
(2)

(b) On the grid, draw the graph of $y = \frac{5}{x}$ for $0.5 \le x \le 10$



(2)

74.



The sketch shows a curve with equation $y = ab^x$ where a and b are constants and b > 0

The curve passes through the points (2, 90) and (4, 810)

Calculate the value of a and b

(3)

75. Use algebra to prove

$$0.2\dot{8} = \frac{13}{45}$$

76. A shed has dimensions, in metres, of

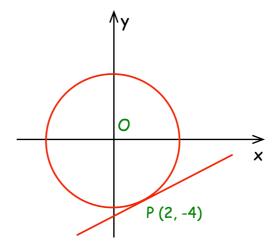
height =
$$\sqrt{5}$$
, width = $\sqrt{6}$ and length = $\frac{9}{\sqrt{2}}$

Find the volume of the shed.

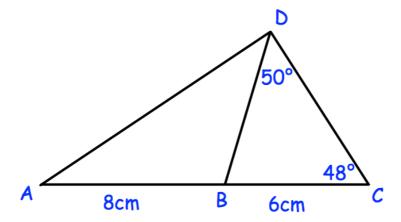
Give your answer in the form $a\sqrt{15}$, where a is an integer.



77. Here is a circle, centre O, and the tangent to the circle at the point (2, -4).



Find the equation of the tangent at the point P.



ACD is a triangle and B is a point on AC. AB = 8cm and BC is 6cm. Angle BCD = 48° and angle BDC = 50° .

1-1	— :	41	1 41-	_ c	DD
(a)	Fina	tne	length	OT	RD

	cm
(b) Find the length of AD.	
	cm
(c) Find the area of triangle ABD.	

.....cm²

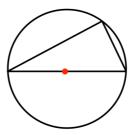
79. A cylinder is placed on a table.

The cylinder has a weight of 400N and has a diameter of 10cm.

Work out the pressure on the table in newtons/cm²

.....N/cm² (3)

80.



Prove that the angle in a semi-circle is always 90°

81. The mass of a paperweight is m grams.

The length of the paperweight is L centimetres.

m is directly proportional to the cube of L.

m = 4968 when L = 12

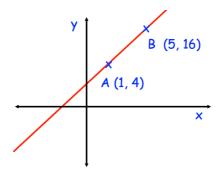
(a) Work out an equation connecting m and L

(3)

(b) Work out the mass of a paperweight with a length of 4 centimetres

(2)

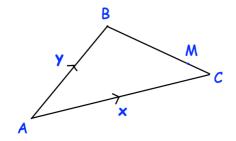
82. A straight line passes through the points A(1, 4) and B(5, 16).



(a) Find the equation of the line parallel to AB that passes through (1, 7)

(2)

(b) Find the equation of the line perpendicular to AB that passes through the midpoint of AB



ABC is a triangle.

M lies on BC such that BM = $\frac{4}{5}$ BC

Express these vectors in terms of ${\bf x}$ and ${\bf y}$

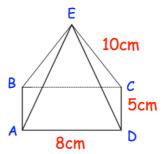


(1)



			/4
			(1)
/ \			

84. Shown below is a rectangular based pyramid. The apex E is directly over the centre of the base.



ΑD	=	8cm
		• • • •

CD - 5cm

CE = 10cm

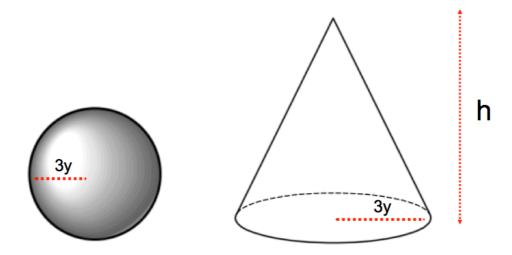
(a) Calculate the height of the pyramid

-	 	 	 	 	cm
					(4)

(b) Calculate angle between the face ABE and the base ABCD

.....° (3)

85. This sphere and cone have the same volume.



Find an expression for h in terms of y.

86. There are 50 students in Year 11. Each student studies one language.

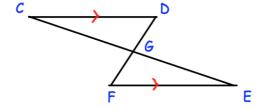
	French	German
Female	13	15
Male	5	17

Two of these students are selected at random.

Calculate the probability that the two chosen students study the same language.

(4)

87. In the diagram, the lines CE and DF intersect at G. CD and FE are parallel and CD = FE.



Prove that triangles CDG and EFG are congruent.

- 88. The first five terms of a linear sequence are 5, 11, 17, 23, 29 ...
 - (a) Find the nth term of the sequence

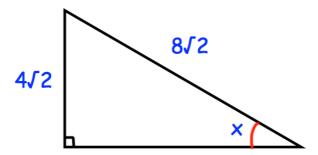
(2)

A new sequence is generated by squaring each term of the linear sequence and then adding 5.

(b) Prove that all terms in the new sequence are divisible by 6.

(4)

89. Below is a right angled triangle.



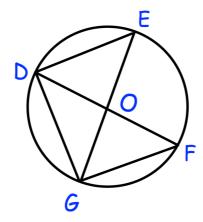
Show that angle $x = 30^{\circ}$ Include all your working.

90. On 1st March 2001, the ratio of Freddie's age to his mother's age was 1:11 On 1st March 2018, the ratio of Freddie's age to his mother's age was 2:5

Write the ratio of Freddie's age to his mother's age on 1st March 2030

(4)

91.

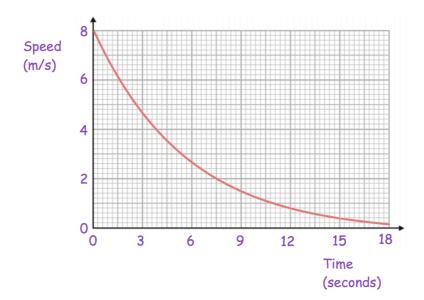


O is the centre of the circle.

DOF and EOG are diameters of the circle shown.

Prove triangles DEG and DFG are congruent.

92. Here is a speed-time graph for a remote-controlled car



(a) Work out an estimate for the distance travelled over the first 12 seconds of the journey.Use 4 strips of equal width.

 	 	 	 	m
				(4)

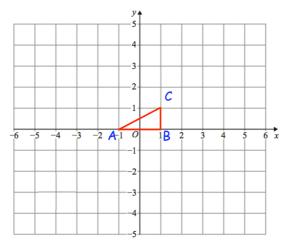
(b) Is your answer to (a) an overestimate or an underestimate of the actual distance travelled?Explain your answer

.....

(1)

93. Shown is triangle ABC

ABC is rotated 180° about $\,(-1,2)$ and then translated by the vector $\,\binom{2}{-4}\,$



Write down the coordinate of the invariant point.

				 (5)
	y = 2x	-2		
	$y = x^2 -$	- 5		
94.	Solve the equations	3		